

Report of Analysis of Feedback on Curriculum Collected From Different Stakeholders

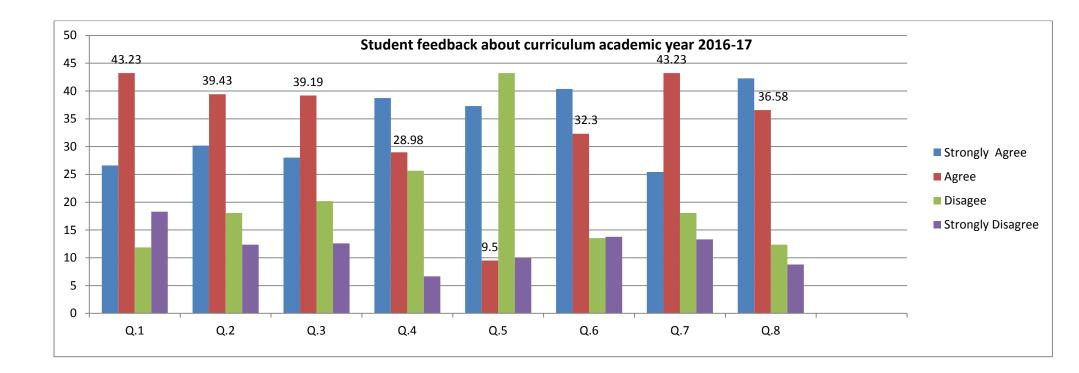
Academic Year 2016-17

The Feedback Process has put an emphasis on the need for involvement of students in thequality assurance of higher education. Student involve requires that students should act as acollaborators in, rather than merely passive receivers of, teaching and learning process. All the stakeholders' feed data was collected and analyzed as per the following tables the academic year 2018-19

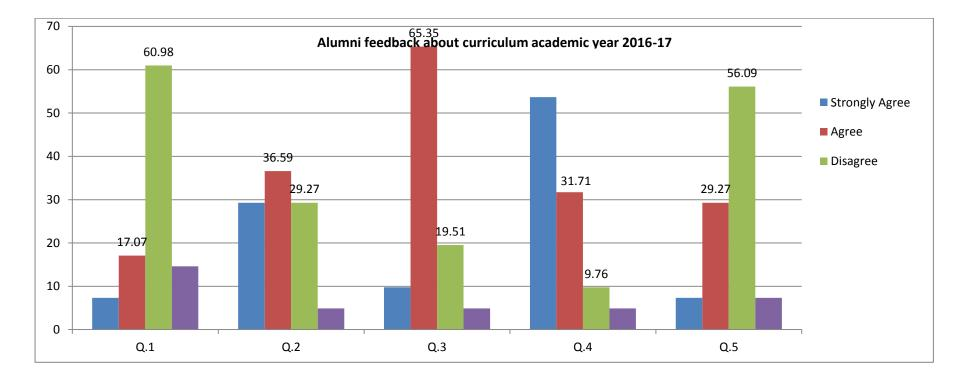
Student's feedback about curriculum

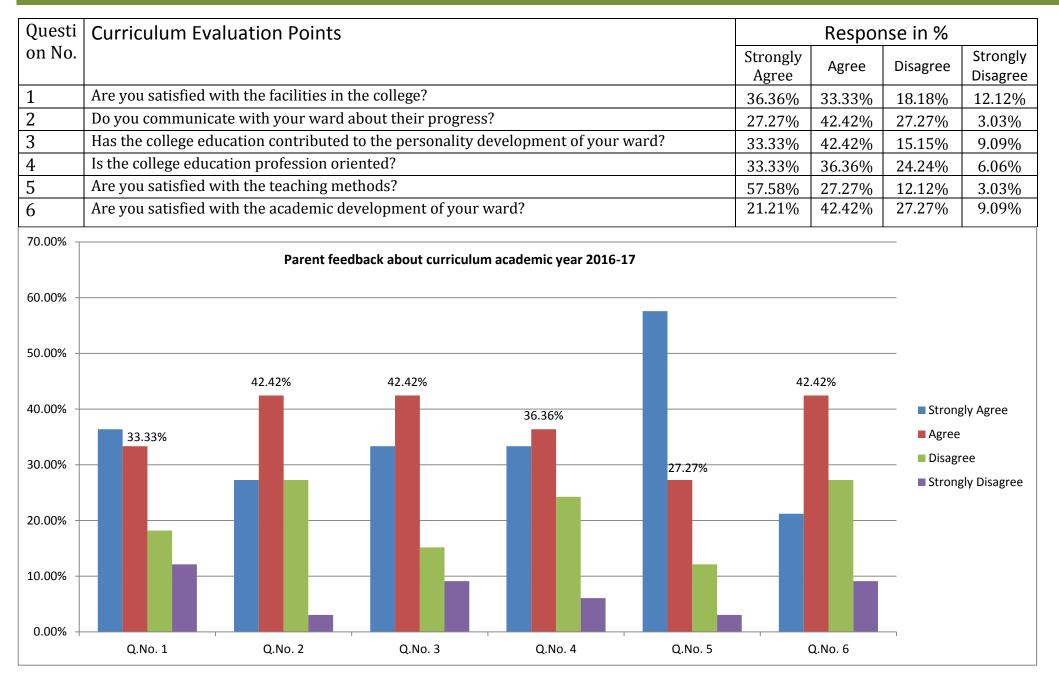
Q.No.	Curriculum Evaluation Points	Response					
1	Depth of syllabus content	26.60%(Very High)	43.23% (high)	11.88%(understandable)	18.29% (difficult)		
2	Whether syllabus is career	30.17%	39.43%	18.05%	12.35% (Oriented		
	oriented	(To a great extent)	(To a considerable extent)	(To a moderate extent)	unsatisfactory)		
3	Does the syllabus generate	28.03%	39.19%	20.19%	12.59%(Oriented		
	interest?	(To a great extent)	(To a considerable extent)	(To a moderate extent)	unsatisfactory)		
4	How do you rate the sequence	38.72%	28.98%	25.65% (Somewhat	6.65%		
	of units in the syllabus?	(Logical)	(Sometimes Logical)	disconnected)	(illogical)		
5	Rate the size of syllabus in	37.29%	9.50%	43.23%	9.98%		
	terms of load on the student?	(Too large)	(large)	(bearable)	(difficult to bear)		
6	How do you rate the objectives						
	stated and relevance to the	40.38%	32.3%	13.54%	13.78%		
	course content?	(Absolutely relevant)	(relevant)	(sometimes relevant)	(not relevant)		
7	The internal evaluation system						
	as it exists regarding syllabus	25.42%	43.23%	18.05%	13.3%		
	is?	(Perfect)	(satisfactory)	(sometimes Satisfactory)	(unsatisfactory)		
8	What is your opinion about						
	library holdings books for the	42.28%	36.58%	12.35%	8.79%		
	syllabus of your course?	(fully adequate)	(adequate)	(sometimes adequate)	(not adequate)		
9	ns, Very good syllabus, Syllab						
		understand ,Update syllabus, Semester pattern for FY, All topic in the syllabus will make interesting to understand.					

Total number of response:-421



Questi on No.	Curriculum Evaluation Points	Response in %				
1	Depth of syllabus content	7.32%	17.07%	60.98%	14.63%	
		(Very High)	(high)	(understandable)	(difficult)	
2	Whether syllabus is career oriented			29.27%	4.88%	
		29.27%	36.59%	(To a moderate	(Oriented	
		(To a great extent)	(To a considerable extent)	extent)	unsatisfactory)	
3	Does the syllabus generate interest?			19.51%		
		9.76%	65.85%	(To a moderate	4.88%	
		(To a great extent)	(To a considerable extent)	extent)	Oriented unsatisfactory	
4	Rate the size of syllabus in terms of			9.76%		
	load on the student?	53.66%	31.71%	(Somewhat	4.88%	
		(Too large)	(Large)	bearable)	(difficult to bear)	
5	The internal evaluation system as it			56.09%		
	exists regarding syllabus is?	7.32%	29.27%	(Sometimes	7.32%	
		(Perfect)	(satisfactory)	Satisfactory)	(Unsatisfactory)	





Q.No.1

Q.No.2

Q.No.3

Q.No.4

Q.No.5

Q.		Response						
No.	Curriculum Evaluation Points	Strongly agree	Agree	Neutral	Disagree			
1	The learning objectives are clear and appropriate to needs of student	25%	64.29%	7.14%	3.57%			
2	Are you satisfied with the existing curriculum/syllabus with respect to time management, planning & execution?	25%	51.79%	16.07%	7.14%			
3	Is the syllabus designed according to students' understanding power?	23.21%	32.14%	30.36%	14.29%			
4	The courses / syllabi taught has a good balance between theory and application	26.79%	48.21%	21.43%	3.57%			
5	The books/journals etc. prescribed / listed as reference materials are relevant, updated and cover the entire syllabi	10.71%	55.36%	30.36%	3.57%			
6	The courses / syllabi of the subjects taught have increased my interest, knowledge and perspective in the subject area	25%	44.64%	23.21%	7.14%			
7	Tests and examinations are conducted well in time with proper coverage of all units in the syllabus	8.93%	69.64%	16.07%	5.36%			
8	Does the current syllabus provides students internship or field projects ?	3.57%	66.07%	23.21%	7.14%			
9	Course content is followed by corresponding reference materials	7.14%	44.64%	37.5%	10.71%			
10	The prescribed books are available in the Library in sufficient numbers	10.71%	57.14%	26.79%	5.36%			
80.00%								
	Teacher feedback about curriculum academic vear 2016-17 69.64%							
70.00%	64.29%							
60.00%	55.36%	57.14%						
	51.79%							
50.00%	48.21%	44.64	%		Strongly agree			
40.00%					Agree			
30.00%	32.14%				Neutral Disagree			
20.00%					-			
10.00%								

Q.No.6

Q.No.7

Q.No.8

Q.No.9

Q.No.10